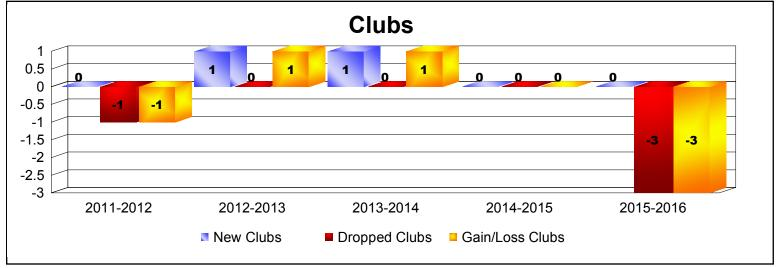
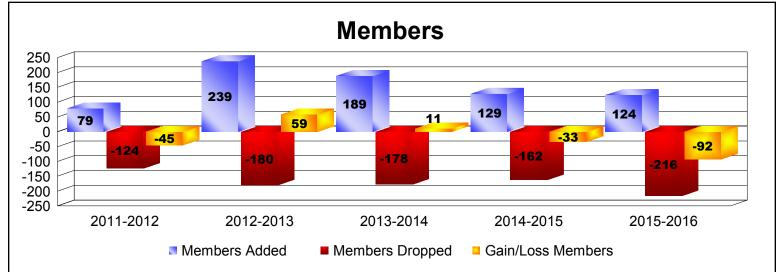
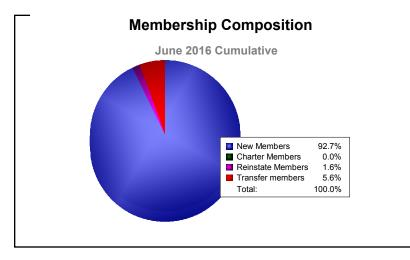
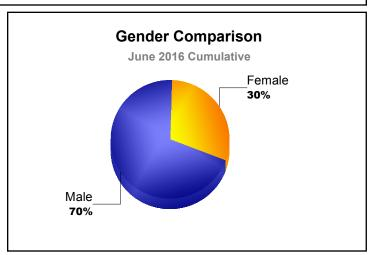
District 104B2 As of June 2016 Cumulative

Year	New Clubs	Dropped Clubs	Gain/ Loss Clubs	New Members	Charter Members	Reinstate Members	Transfer Members	Total Member Added	Total Members Dropped	Gain/ Loss Members
2011-2012	0	-1	-1	70	1	3	5	79	-124	-45
2012-2013	1	0	1	187	21	27	4	239	-180	59
2013-2014	1	0	1	143	36	1	9	189	-178	11
2014-2015	0	0	0	122	0	2	5	129	-162	-33
2015-2016	0	-3	-3	115	0	2	7	124	-216	-92
Average	0	-1	0	127	12	7	6	152	-172	-20









MBR0065 Page 1 of 1 9/15/2016 10:45:13AM